

CAUTIONARY STATEMENT



All statements and other information contained in this press release about anticipated future events may constitute forward-looking information under Canadian securities laws ("forward-looking statements"). Forward-looking statements are often, but not always, identified by the use of words such as "seek", "anticipate", "believe", "plan", "estimate", "expect", "targeted", "outlook", "on track" and "intend" and statements that an event or result "may", "will", "should", "could", "would" or "might" occur or be achieved and other similar expressions. All statements, other than statements of historical fact, included herein are forward-looking statements, including statements in respect of advancement and development of the PGP and the timing related thereto, the completion of the PGP mine, the production of gold and management's outlook for the remainder of 2024 and beyond. These statements involve known and unknown risks, uncertainties and other factors that may cause actual results or events to differ materially from those anticipated in such forward-looking statements, including risks associated with entering into definitive agreements for the transactions described herein; fulfilling the conditions to closing of the transactions described herein, including the receipt of TSX approvals; the business of Ascot; risks related to exploration and potential development of Ascot's projects; business and economic conditions in the mining industry generally; fluctuations in commodity prices and currency exchange rates; uncertainties relating to interpretation of drill results and the geology, continuity and grade of mineral deposits; the need for cooperation of government agencies and indigenous groups in the exploration and development of Ascot's properties and the issuance of required permits; the need to obtain additional financing to develop properties and uncertainty as to the availability and terms of future financing; the possibility of delay in exploration or development programs and uncertainty of meeting anticipated program milestones; uncertainty as to timely availability of permits and other governmental approvals; and other risk factors as detailed from time to time in Ascot's filings with Canadian securities regulators, available on Ascot's profile on SEDAR+ at www.sedarplus.ca including the Annual Information Form of the Company dated March 25, 2024 in the section entitled "Risk Factors". Forward-looking statements are based on assumptions made with regard to: the estimated costs associated with construction of the Project; the timing of the anticipated start of production at the Project; the ability to maintain throughput and production levels at the PGP mill; the tax rate applicable to the Company; future commodity prices; the grade of mineral resources and mineral reserves; the ability of the Company to convert inferred mineral resources to other categories; the ability of the Company to reduce mining dilution; the ability to reduce capital costs; and exploration plans. Forward-looking statements are based on estimates and opinions of management at the date the statements are made. Although Ascot believes that the expectations reflected in such forward-looking statements and/or information are reasonable, undue reliance should not be placed on forward-looking statements since Ascot can give no assurance that such expectations will prove to be correct. Ascot does not undertake any obligation to update forward-looking statements, other than as required by applicable laws. The forward-looking information contained in this news release is expressly qualified by this cautionary statement.

Note to United States Investors Concerning Estimates of Measured, Indicated and Inferred Resources

Mineral resources that are not mineral reserves do not have demonstrated economic viability. Mineral resource estimates do not account for mineability, selectivity, mining loss and dilution. It is reasonably expected that the majority of inferred mineral resources could be upgraded to indicated mineral resources with continued exploration; however, there is no certainty that these inferred mineral resources will be converted into mineral reserves, once economic considerations are applied. The mineral resource estimates referenced in this release use the terms "Indicated Mineral Resources" and "Inferred Mineral Resources". While these terms are defined in and required by Canadian regulations (under NI 43-101), these terms are not recognized by the U.S. Securities and Exchange Commission ("SEC"). "Inferred Mineral Resources" have a great amount of uncertainty as to their existence, and great uncertainty as to their economic and legal feasibility. The SEC normally only permits issuers to report mineralization that does not constitute SEC Industry Guide 7 compliant "reserves" as in-place tonnage and grade without reference to unit measures. U.S. investors are cautioned not to assume that any part or all of mineral deposits in these categories will ever be converted into reserves. Ascot is not an SEC registered company.

Scientific and Technical Information

Certain information about the Project in this presentation is derived from the NI 43-101 technical report entitled "Premier & Red Mountain Gold Project Feasibility Study NI 43-101 Technical Report, British Columbia", dated May 22, 2020, with an effective date of April 15, 2020 (the "Feasibility Study") prepared by Sacré-Davey Engineering Inc., available on Ascot's SEDAR profile at www.sedar.com

John Kiernan, P. Eng., Chief Operating Officer of the Company, is the Company's Qualified Person, as defined by National Instrument 43-101, and has approved the scientific and technical information 2 regarding Ascot's properties in this presentation.

MANAGEMENT & BOARD



DEREK WHITE
President & CEO,
Director



JOHN KIERNAN COO



CAROL LI CFO



LARS BEGGEROW
VP Exploration



BRYANT SCHWENGLER
VP Operations &
General Manager



DAVID STEWART

VP Corporate Development &
Shareholder Communications



MATTHEW KEBE
VP Project Development



Chairman

BILL BENNETT Director



ANDREE ST-GERMAIN Director



DON NJEGOVAN
Director



INDI GOPINATHAN
Director



JOSÉ NÉSTOR MARÚN Director



ASCOT AT A GLANCE





Ascot has 1 of the 3 mills in B.C.'s Golden Triangle – a recent hotbed for M&A activity in Canada



Poured first gold in April 2024, now in commissioning towards commercial production in Q3 2024



Targeting approximately 150 koz/yr of gold production once fully ramped-up



Plenty of high-grade exploration targets identified in recent years outside of current resource estimate



Low-carbon intensity, expected to be well within the bottom quartile on the global gold carbon curve





HISTORY OF THE PREMIER MINE



1919 – Mining begins at Premier averaging over 4 ounces of gold per ton



1956 – A fire burns down the Premier mill



1989 – Premier mill built by Westmin Resources, operated until 1996



2007 – Ascot option agreement with Boliden for the Premier Gold Project




1900

Present



1938 to 1941 – Mining at Big Missouri with processing at underground mill



1993 – 2km portal developed at Red Mountain



2017 – Ascot makes final option payment to Boliden for Premier

FAST-PACED PROJECT ADVANCEMENT









2018

2019

2020

2021

2022

2023

2024

- Acquired
 Premier under option and
 Silver Coin deposit
- Acquired Red
 Mountain
 Project through
 IDM Mining
- Announced
 feasibility
 study with
 after-tax IRR of
 51%
- Received Mines
 Act Permit for
 PGP
- Started underground development into the Big Missouri deposit
- Significantly advanced construction
- First gold poured in April 2024

BRITISH COLUMBIA'S GOLDEN TRIANGLE

Ascot has 1 of only 3 mills in Canada's M&A hotspot



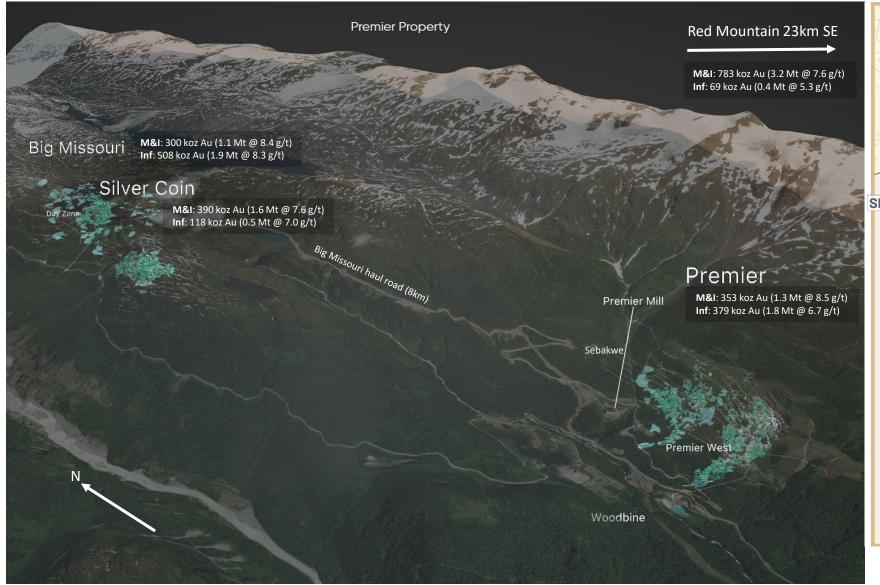
- ✓ World class geology, but you need infrastructure to unlock value in the ground
- ▼ Three mills: Red Chris and Brucejack, now both owned by Newmont, and Ascot's Premier
- ✓ Pace of M&A picking up in the area
 - Newmont's US\$17B acquisition of Newcrest announced in May 2023
 - **Ccori Apu**'s C\$45M strategic investment into **Ascot Resources** for 19.9% pro forma ownership closed in Jan 2023
 - Newcrest's acquisition of Pretium for US\$2.8Bn in Nov 2021
 - **Newcrest**'s acquisition of 70% of **Imperial Metals**' Red Chris mine for US\$804M in Aug 2019
 - Yamana Gold's C\$21M private placement into Ascot Resources in Apr 2021
 - **Newmont's acquisition of GT Gold for US\$311M in Mar 2021**

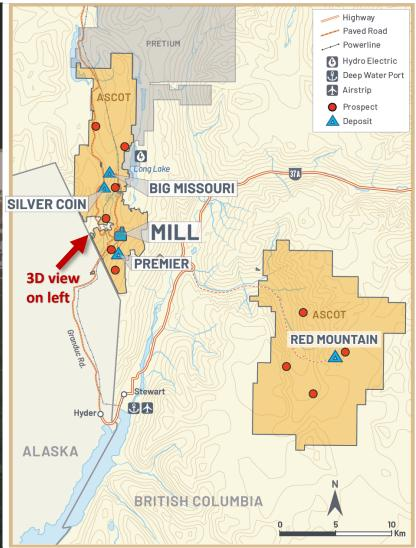


BRITISH COLUMBIA'S GOLDEN TRIANGLE

Hub & spoke model to fill the mill





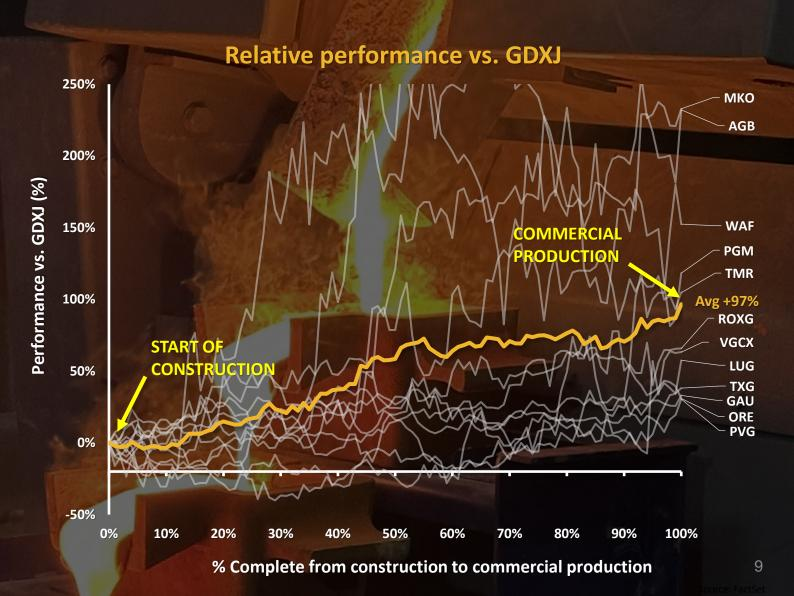


CANADA'S NEXT GOLD PRODUCER On the sweet spot of the Lassonde Curve



Developer → producer precedents overwhelmingly outperform and re-rate higher from construction to commercial production

(average +97% outperformance of GDXJ, ranging from +35% to +235%)





PROJECT DEVELOPMENT

Progressing through important milestones



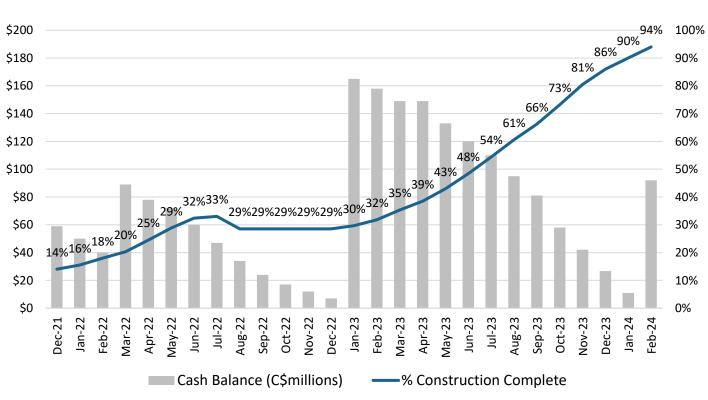
Construction 86% complete at December 31, 2023(~94% at Feb 29, 2024), up from 66% at Q3 2023

Sources and uses of funding: Sources and uses of funding: ■ **Sources and uses of funding:** ■

- ~C\$27 million cash balance of as of Q4 2023
- ~C\$90 million in net additional funding (deal closed Feb 20)
- ~C\$47 million remaining Project construction capital costs including mine development, but excluding pre-operating expenses and working capital
- C\$14 million to buy back 5% royalties
- Remainder to be used in working capital (inventory & payables), pre-operating expenses, ramp-up, corporate costs



Monthly Construction Progress



CONSTRUCTION PROGRESS

Commissioning progressing









CONSTRUCTION PROGRESS

Tailings Storage Facility (TSF) complete





CONSTRUCTION PROGRESS

New water treatment plant









Underground mining sequence



- Mining sequence prioritizes lower lateral development intensity and proximity to mill
 - 1. Big Missouri
 - 2. Premier
 - 3. Silver Coin
 - 4. Red Mountain



Big Missouri underground development



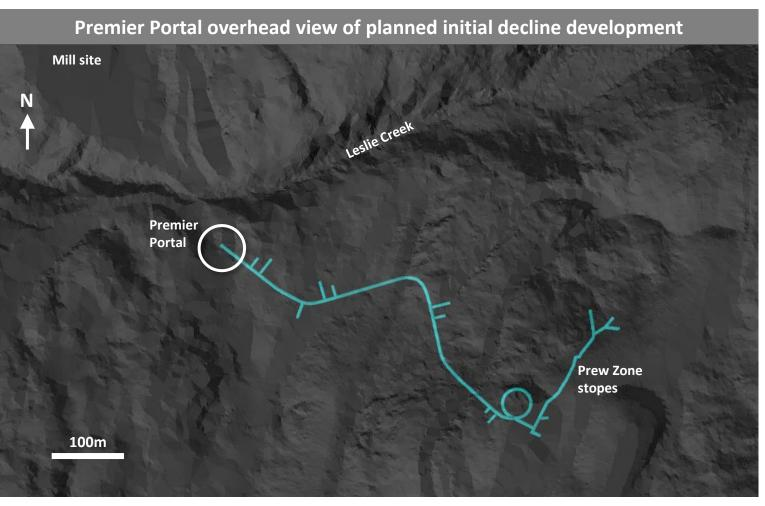






Premier underground development

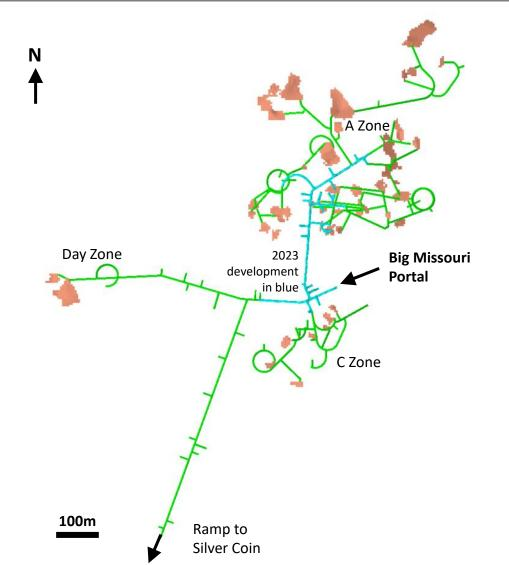






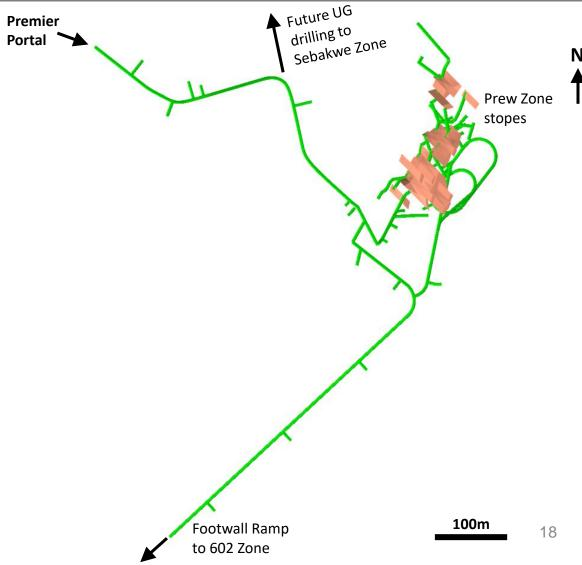
Underground development













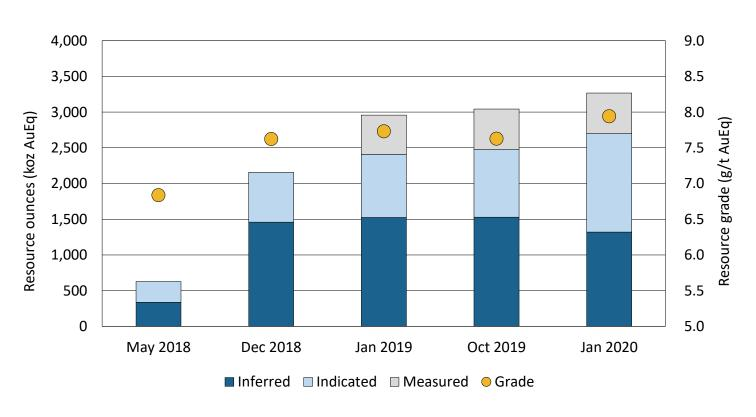
RESOURCE GROWTH TRACK RECORD

Through focused exploration and consolidation



- ✓ Maiden underground resource declared May 2018 for Premier and Northern Lights areas
- Consolidated regional resources by acquiring Silver Coin in 2018 and Red Mountain (through IDM Mining) in 2019
- Continued growing resource grade and ounces through disciplined expansion and in-fill drilling, with 60% of gold in M&I categories
- Not included in 2020 resource: all 2020-22 drilling including Premier West expansion, Day Zone discovery, and Sebakwe Zone discovery

2018-2020 Resource Estimates

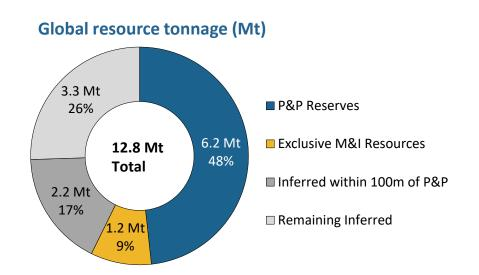


OPTIMIZING THE LOM SEQUENCE

Optimizing the LOM Sequence



- ✓ High conversion potential of Inferred resources, including 2.2Mt within 100m of planned development and reserves
- Plenty of new discoveries and step-outs:
 - Day Zone high potential to add additional high-grade tonnage and extend Big Missouri mine life
 - Premier West and Sebakwe More high-grade opportunities to expand resources and convert to reserves

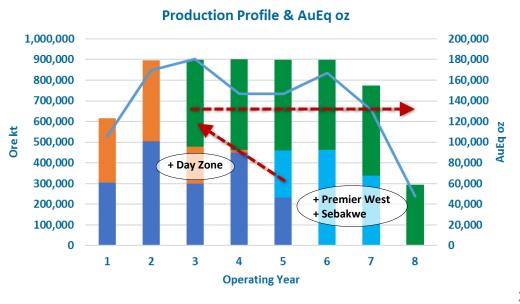


- ✓ Modifying the LOM sequence: start mining Premier earlier, and defer Red Mountain until later in mine life
- **Sequence change benefits: □**

Silver Coin

Big Missouri

- Newly contemplated portal location closer to mill drastically reduces development to first ore at Premier
- Deferral of Red Mountain development and sustaining capital (road access, mine development, process plant flowsheet modifications, etc.)



Premier

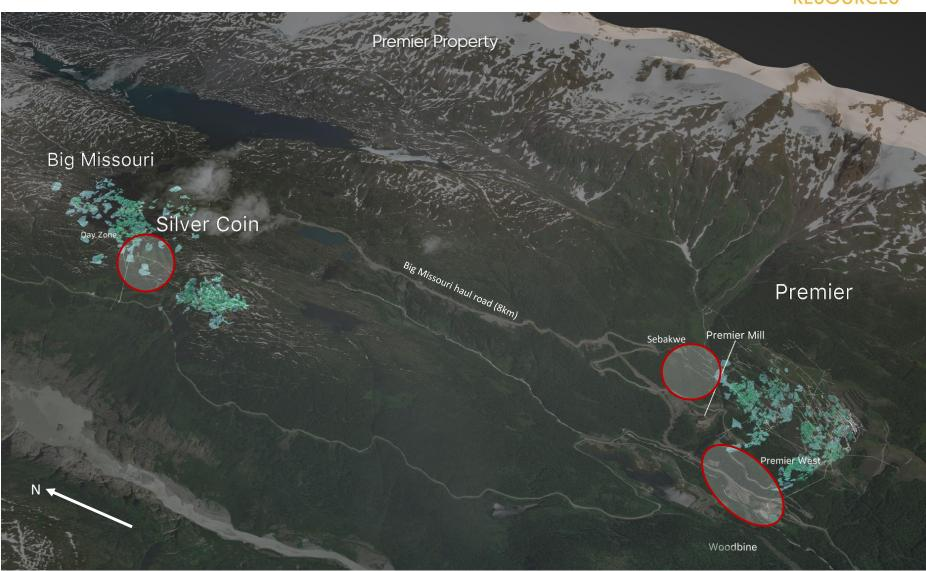
Red Mountain ——AuEg oz

EXPLORATION

Plenty of new discoveries since Jan 2020 Resource



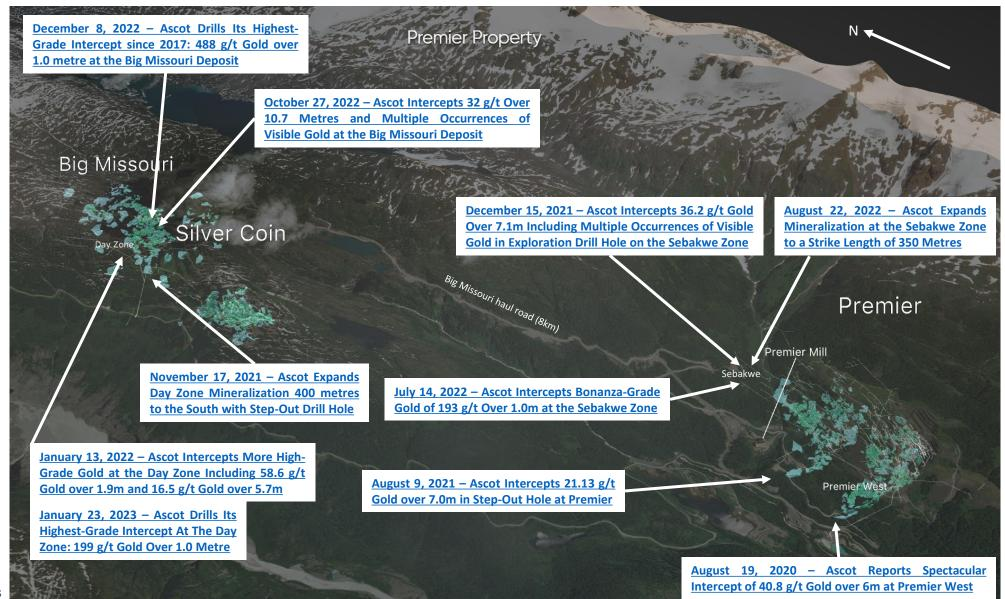
- New discoveries and expansions outside of resource areas:
 - Sebakwe Zone
 - Day Zone
 - Premier West
 - Northern Light West



EXPLORATION

Recent exploration press releases

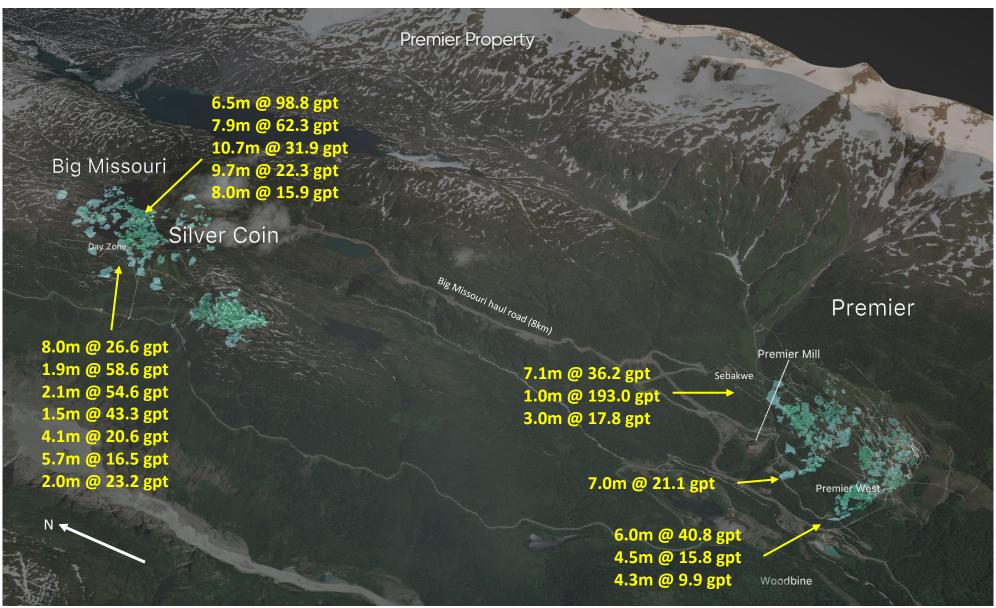




EXPLORATION

Highlighted drill results since January 2020 Resource

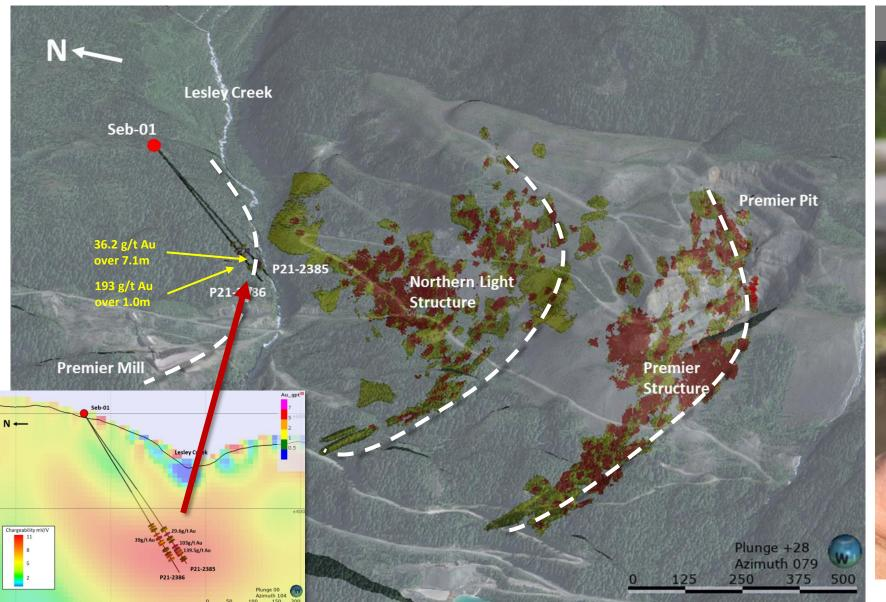




SEBAKWE ZONE

Yet another high-grade target close to the mill







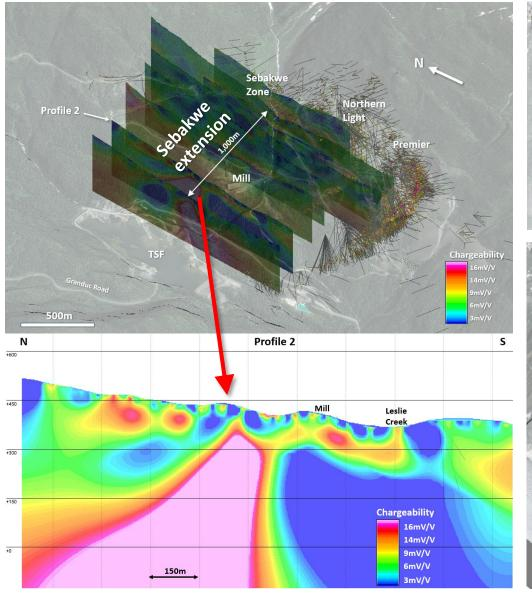
INDUCED POLARIZATION

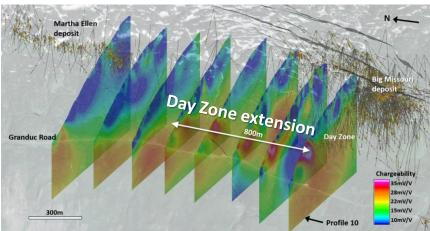
Boosting exploration prospectivity

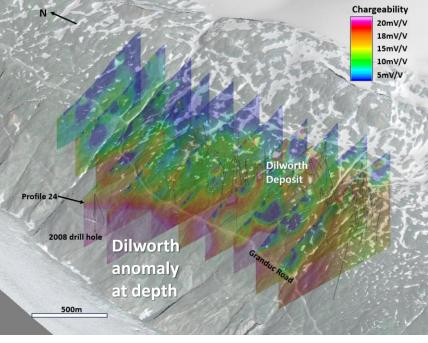
SCOT

☐ Geophysical IP program

- Sebakwe Zone structure potentially extends 1,000m beyond the westernmost extent of 2022 surface drilling
- Day Zone IP signature continues approximately 800m to the north
- Dilworth IP anomaly to the west and below previous most drilling







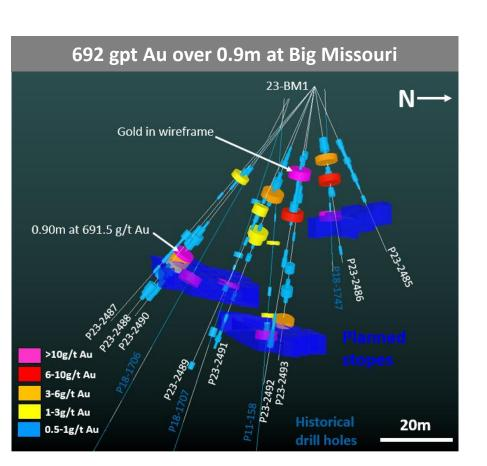
2024 EXPLORATION PROGRAM

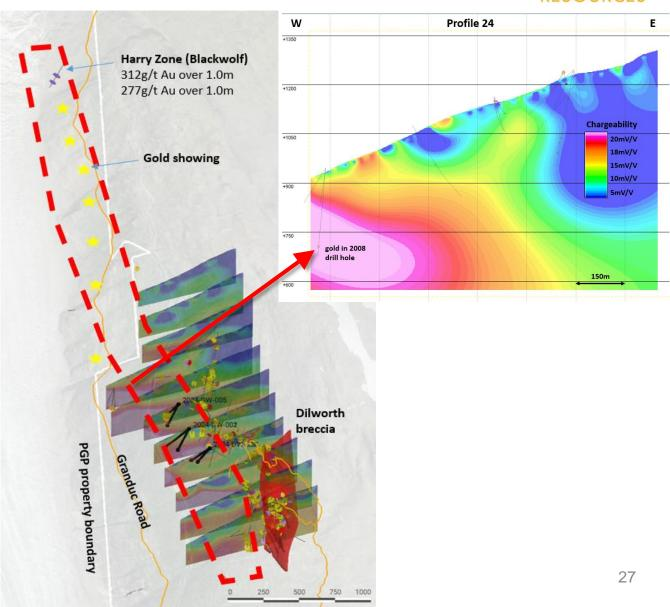
Continuing to target accretive resource expansions



☐ Drilling program (approximately 20,000m)

- Exploration drilling at Sebakwe, Day Zone, and Dilworth
- In-fill and grade control drilling at Big Missouri



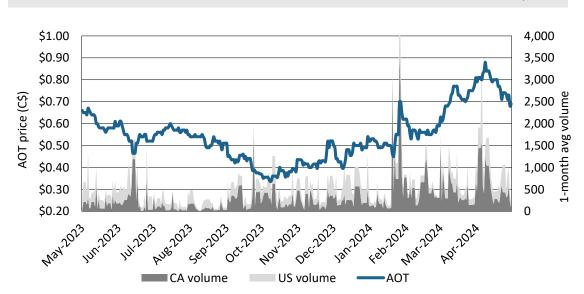


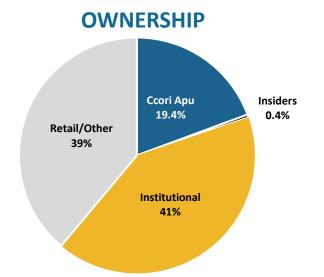


CAPITAL STRUCTURE



CAPITAL STRUCTURE	
Shares Outstanding	623,716,954
Market Capitalization (C\$0.68 per share – May 3, 2024)	C\$424M
Options (avg. C\$0.75)	23,854,048
Warrants (C\$1.25)	13,710,500
Warrants (C\$0.53)	10,164,528
Share Units	5,442,741
Fully Diluted	676,888,771
Current Cash (December 31, 2023)	C\$27M
Drawn Debt	US\$34M





Ccori Apu	19.4%
Franklin Advisers	7.5%
Fidelity	4.1%
Equinox Partners	4.0%
Eric Sprott	3.3%
Ruffer	2.7%
Amplify ETFs	2.1%

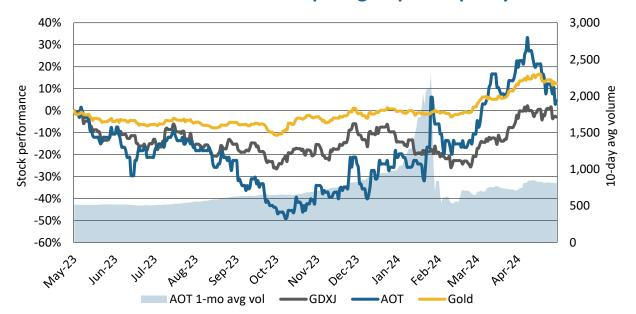
	Institution	Analyst
agentis	Agentis Capital	Michael Gray, MSc
BMO Capital Markets	BMO Capital Markets	Brian Quast, P.Eng., JD
CIBC ◆	CIBC Capital Markets	Allison Carson
Desjardins	Desjardins Securities	Jonathan Egilo
RAYMOND JAMES	Raymond James	Craig Stanley, M.Sc.
STANSBERRY RESEARCH	Stansberry Research – GSA	Garrett Goggin
VELOCITY TRADE	Velocity Trade Capital	Paul O'Brien, CFA

STOCK PERFORMANCE AND VALUATION

One of the only Canadian gold developers in construction

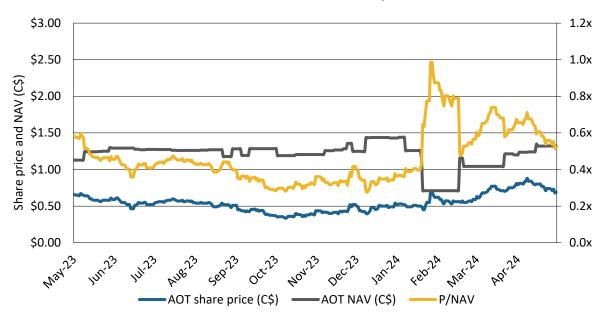


Performance vs. GDXJ peer group over past year

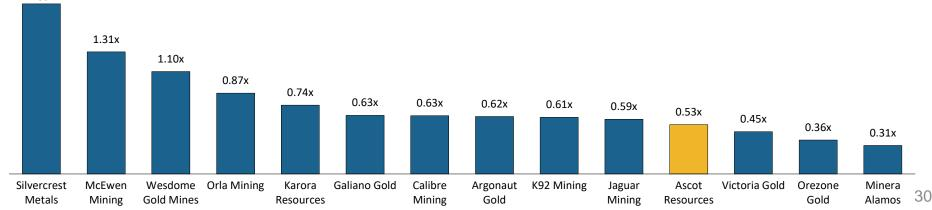


1.83x

Consensus NAV and P/NAV



Consensus P/NAV valuation compared to junior precious metal producers



Source: FactSet, equity research coverage of AOT



2022 SUSTAINABILITY DASHBOARD

Tracking our impact and performance





FEMALE SENIOR MANAGEMENT



FEMALE ASCOT EMPLOYEES




FEMALE BOARD OF DIRECTORS

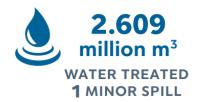














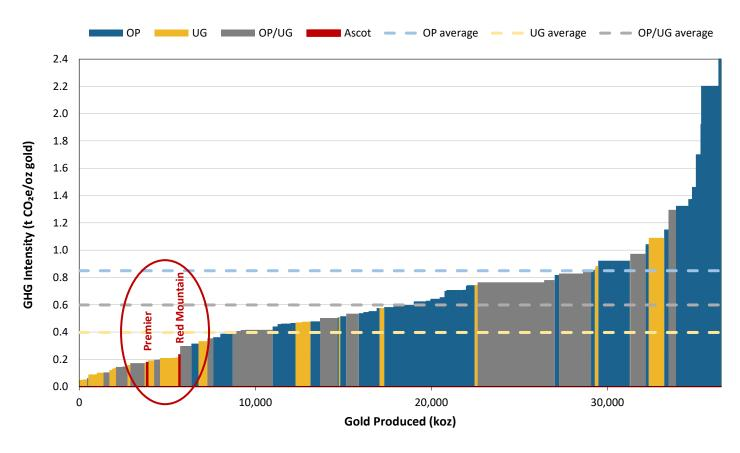
LOW-CARBON GOLD PRODUCTION

Expected to be well within the bottom quartile globally



- ▼ From on a recent study of LOM Scope 1-2 emissions based on the 2020 FS mine plan:
 - PGP expected to emit 0.18t CO₂e/oz produced
 - RMP expected to emit 0.24t CO₂e/oz produced
 - Combined LOM expected to be 0.21t CO₂e/oz produced
- This is approximately 49% lower than the average underground mine, and 76% lower than the average open pit mine
- ✓ In addition to the important implications for climate change, our low-carbon advantage is two-fold:
 - Institutional fund managers are facing increasing pressure to only invest in low-carbon emitters
 - Carbon intensity is an emerging part of M&A
 rationale as larger producers seek to decarbonize
 their portfolios

Global gold carbon curve (Scopes 1-2)



FIRST NATIONS PARTNERSHIP

Collaborating with Nisga'a Nation







- Nisga'a Nation signed the first modern-day treaty in BC; one of the very few First Nations in BC with a signed treaty agreement
- ✓ In July 2021 Ascot signed an updated Benefits Agreement for both Premier and Red Mountain projects (formerly just Red Mountain)

"I am very delighted to represent the Nisga'a Nation in our partnership with Ascot. Since the beginning, our relationship has been one based on the principle of mutual respect and a commitment to improving the quality of life of Nisga'a citizens."

Eva Clayton, President of Nisga'a Lisims Government.



Ascot at the Nisga'a Nation business forum in 2022







Management & leadership



DEREK WHITE

President & CEO Director

Derek White has over 30 years of experience in the mining and metals industry. He holds an undergraduate degree in Geological Engineering from the University of British Columbia and is also a Chartered Accountant. Prior to joining Ascot Resources Ltd. Mr. White, was the Principal of Traxys Capital Partners LLP, a private equity firm specializing in the mining and minerals sectors. Mr. White was President and CEO of KGHM International Ltd. from 2012 to 2015, and also held the positions of Executive Vice President, Business Development and Chief Financial Officer of Quadra FNX Mining Ltd. from 2004 to 2012. Mr. White has held executive positions with International Vision Direct Ltd., BHP-Billiton Plc, Billiton International Metals BV and Impala Platinum Ltd., in Vancouver, Toronto, London, The Hague, and Johannesburg. Mr. White is also an ICSA Accredited Director, and was appointed a Director of Boliden AB in April 2024.

JOHN KIERNAN

COO

John Kiernan is a Mining Engineer with over 30 years of mine operating, engineering, consulting, corporate and financial experience, including a cumulative four years as an underground miner and operating foreman. He was most recently VP Project Development for Magellan Minerals (acquired by Anfield Gold Corp), and is also a director of Kapuskasing Gold Ltd. Previously he was Manager Project Evaluation for QuadraFNX/ KGHM International, Mining Analyst for PI Financial Corp and VP Mining/Mine Manager for Roca Mines Inc. From 1987 to 2006, Mr. Kiernan held various senior engineering positions with Strathcona Mineral Services, Inco Ltd., Wardrop and AMEC. Mr. Kiernan has a B.Sc in Mining Engineering from Queen's University, and an MBA from Laurentian.

CAROL LI

Carol Li is a Canadian Chartered Professional Accountant (CPA) with over 20 years of financial and executive management experience. Prior to joining Ascot Resources Limited in November 2017, Carol spent eight years at Quadra Mining Ltd./Quadra FNX Mining Ltd. as Corporate Controller and then five years at its successor KGHM International Ltd. as Vice President, Finance. She was a key member in the leadership team that transitioned the company from being a one mine junior producer to a multi-national company with six operating mines and three development projects. Before joining Quadra Mining, Carol held various senior financial roles at Cartier Partners Securities and FPC Investment Inc. Ms. Li is also a director of DLP Resources, Inc.

LARS BEGGEROW

VP Exploration

Lars Beggerow is a geologist with over 20 years experience in minerals exploration and development. Mr. Beggerow started his career in BHP's exploration group working on a large number of base metal and precious metal projects in Europe, North- and South America, Asia and Australia in successively more senior roles. In 2005 Mr. Beggerow was appointed chief geologist by Far West Mining and guided the technical team during the development of the Santo Domingo IOCG deposit in Chile from discovery to pre-feasibility and eventual successful sale of the company to Capstone Mining in 2011. After a short stint with Capstone, Mr. Beggerow provided consulting services to the mining and financial industry until joining Ascot Resources in October 2017. Mr. Beggerow holds a diploma in geology and paleontology from the Freie Universität Berlin in Germany.

MATTHEW KEBE

VP Project Development

Matthew Kebe has over 18 years of exploration, operations and project development experience. Mr. Kebe has held roles in base metal and precious metal mining while working in North and South America, Africa and Asia. Mr. Kebe has achieved progressively senior positions throughout his career with AMEC, Barrick Gold, Cliffs Natural Resources, KGHM International and established the consulting firm CJK Consulting to assist organizations with mineral project development, disciplined capital investment systems, project controls and portfolio management. Previously he held the roles of Head of Project Evaluation and Delivery with KGHM International where he oversaw the delivery of three successful feasibility studies and subsequent detailed audits as well as Principal Study Manager with the Mining Consulting group for Ausenco Engineering. Mr. Kebe attended Queen's University graduating with a Material and Metallurgical Engineering degree and is a registered Professional Engineer of Ontario.

DAVID STEWART

VP Corporate
Development &
Shareholder
Communications

David Stewart, P.Eng. has over a decade of mining sector experience spanning both domestic and overseas mine development, operations and engineering, and including five years of sell-side precious metals equity research. He was most recently VP & Analyst, Mining and Metals at Desjardins Securities, and including prior tenure at GMP Securities he has cumulatively covered 23 companies ranging from small-cap explorers to large-cap gold producers. David's mining career began with Redpath Mining developing underground mine projects around the world, after which he worked at Barrick Gold's Hemlo operation where he was responsible for mine design, project execution, and expansion scoping study development. David is a licenced Professional Engineer in the province of Ontario and holds a Bachelor of Applied Science in Mining Engineering from Queen's University.

BRYANT SCHWENGLER

VP Operations & General Manager

Bryant holds a Bachelor of Mining Engineering degree and with over 25 years of mining industry has direct experience in mine development, construction, and operation phases, where responsibilities have included contract management, team building, employee development for both open pit and underground mines. Starting his career with Mount Isa Mines, he grew within the company to hold several senior positions with Xstrata and Glencore including, General Manager roles for both surface and underground operations. He then led the team at the Cariboo mine as the General Manager for Trevali which was able to achieve commercial production prior to being appointed as the COO for Trevali to integrate optimize the expanded portfolio of four mines globally. Most recently, Bryant has been part of Newcrest Mining at the Red Chris Joint Venture as Operations Manager and Operations Lead for the Pretium Brucejack Mine acquisition integration.

JODY HARRIS

Corporate Secretary

Jody Harris has over 20 years' experience as a Corporate Secretary in the mining industry. Prior to joining Ascot, Ms. Harris was the Corporate Secretary of MAG Silver Corp. and was involved in raising over \$300 million in equity financings during her 11-year tenure. Ms. Harris is an Accredited Director (Acc.Dir) and a Chartered Secretary, both designations obtained from the Institute of Chartered Secretaries and Administrators (ICSA).

Board of Directors



RICK ZIMMER

Chairman

Mr. Zimmer is Chairman of Ascot and a corporate director and is the former President and Chief Executive Officer of Far West Mining Ltd., which was acquired by Capstone in 2011. Prior to Far West, Mr. Zimmer worked for Teck Corporation, Teck-Cominco and Teck-Pogo Inc. from 1992 to 2007. He served in various engineering and operating roles, including from 1998 to 2007, as Vice President and Project Manager for Teck-Pogo on the design and construction of the Pogo Mine near Fairbanks, Alaska. Before joining Teck, Mr. Zimmer was employed with Bow Valley Industries as Senior Staff Engineer responsible for evaluation of new mining ventures and the operation of its coal mining division. Mr. Zimmer has a B.Sc. degree, B.Eng., MBA and is a P.Eng. in the Province of BC, and is also a director of DLP Resources, Inc.

DEREK WHITE

President & CEO Director

Derek White has over 30 years of experience in the mining and metals industry. He holds an undergraduate degree in Geological Engineering from the University of British Columbia and is also a Chartered Accountant. Prior to joining Ascot Resources Ltd. Mr. White, was the Principal of Traxys Capital Partners LLP, a private equity firm specializing in the mining and minerals sectors. Mr. White was President and CEO of KGHM International Ltd. from 2012 to 2015, and also held the positions of Executive Vice President, Business Development and Chief Financial Officer of Quadra FNX Mining Ltd. from 2004 to 2012. Mr. White has held executive positions with International Vision Direct Ltd., BHP-Billiton Plc, Billiton International Metals BV and Impala Platinum Ltd., in Vancouver, Toronto, London, The Haque, and Johannesburg. Mr. White is also an ICSA Accredited Director, and was appointed a Director of Boliden AB in April 2024.

BILL BENNETT Director

Mr. Bennett has a BA from the University of Guelph and a law degree from Queen's University. He was elected for the first time in 2001. Mr. Bennett is known across Canada for his knowledge of the mining industry in BC. He led the BC government's efforts over many years to restore BC's competitiveness for exploration investment, including having improved the BC Ministry of Energy & Mines permitting process and helping to launch BC's First Nations mine revenue sharing program. There are few people in Canada who have such a strong combined knowledge of government processes, of the mining industry and of First Nations. Mr. Bennett also sits on the Board of Directors of Kutcho Copper Corp. and Eagle Plains Resources Ltd.

ANDREE ST-GERMAIN Director

Ms. St-Germain is the Chief Financial Officer of Integra Resources Corp. (TSX-V:ITR). She is an experienced mining finance executive with an extensive background in banking, mining finance and financial management. She began her career in investment banking for Dundee Capital Markets Inc. As an investment banker, Ms. St-Germain worked exclusively with mining companies on M&A advisory and financing. In 2013, Ms. St-Germain joined Golden Queen Mining Co. Ltd. (TSX:GQM) as CFO. During her tenure at Golden Queen, she played an instrumental role in securing project finance and overseeing Golden Queen as it transitioned from development and construction to commercial production. She joined Integra Gold as CFO in early 2017 and helped oversee the sale to Eldorado Gold Corporation in July 2017 for C\$590 million. Ms. St-Germain is a director of Osisko Mining Inc. (TSX:OSK).

INDI GOPINATHAN Director

Indi Gopinathan is currently Vice President of Capital Markets and Business Development at Prime Mining Corp. (TSX.V:PRYM), where she is responsible for leading Investor Relations functions and supporting corporate and business development opportunity assessments, and was previously Vice President, Investor Relations & Corporate Communications at IAMGOLD. Ms. Gopinathan started her career with the Falconbridge/Noranda group, before moving on to equity research, senior corporate roles, independent consulting and teaching. She has a range of experience across the mining industry life cycle: through the exploration, project development and operating stages, and from the perspectives of engineering, logistics, information technology, finance and capital markets. Ms. Gopinathan holds a Bachelor of Applied Science in Civil Engineering from the University of Toronto and an MBA from Queen's University. She is a designated P.Eng. and CPA, CMA (both Ontario).

JOSÉ NÉSTOR MARÚN Director

Mr. Marún is a Mining Engineer and has been a Director of Compañía Minera Poderosa S.A. since 2017. He graduated from the National University of San Juan, Argentina and has completed a specialization in international business at the London Business School Global Business Consortium. He was General Manager of Xstrata Tintaya, Executive Vice President of South American Operations of Xstrata Copper, for Peru, Chile and Argentina. He was also a member of Antamina's partner advisory committee. He was Executive General Manager of Operations for Argentina and Chile at Glencore and was General Manager and Executive President of Komatsu Mitsui Maquinarias de Perú SA. He is currently a Non-Executive Director of this same company, as well as Director of San Ignacio de Morococha SA, a zinc producer in Peru, and a Director of Saxum Engineering in Argentina.

STEPHEN ALTMANN Director

Mr. Altmann is currently a Managing Director at Morrison Park Advisors, an investment banking advisory firm in Toronto, Canada where he provides strategic advice and financial analysis to mining companies globally in their evaluation and implementation of strategic transactions. As an investment banker, he has been at major bankowned Canadian investment banks and at a bulge-bracket international investment bank where he financed and advised on mergers, acquisitions, asset sales and purchases, fairness opinions and valuations, and other advisory services to a large selection of domestic and international public companies, primarily in the mining sector. Stephen holds a Masters of Business Administration and an Honours Bachelor of Science (Geophysics) degree. He has also been a senior executive and board member of publicly traded mining companies.

JANUARY 2023 PROJECT FINANCING

C\$200 million financing package

SCOT

US\$110 million gold and silver stream with **Sprott Streaming**

- ✓ Delivery of 8.75% and 100% of gold and silver production, respectively, from PGP and RMP for ongoing payment of 10% of prevailing gold and silver prices. Existing 10% gold streaming agreement on RMP was terminated
- Buyback: During 2025 and 2026, Ascot has the right to buyback 50% of the stream for US\$80 million in cash
- Step-down: once 150,000 ounces of gold have been delivered (or 75,000 ounces if Buyback exercised) the then stream reduced by 50%
- Silver Hill target, where Ascot discovered high silver grades, is carved out of the streaming agreement for silver.

Scenario	Gold Stream	Silver Stream	Streamer pays
Previous Red Mountain stream	10%	0%	US\$1,000/oz gold
New stream on PGP and RMP	8.75%	100%	10% spot prices
Full Buyback exercised <u>or</u> 150 koz delivered	4.38%	50%	10% spot prices
Full Buyback exercised <u>and</u> 75 koz delivered	2.19%	25%	10% spot prices

C\$45 million strategic equity investment from Ccori Apu

- □ Ccori Apu's shareholders are the majority shareholders of Poderosa, which owns and operates a high-grade gold mine in northern Peru and produces approximately 300,000 ounces of gold per year
- **108.5M shares** issued for **19.9% ownership** of Ascot
- ▼ Two appointees to Ascot's Board of Directors: José Néstor
 Marún and Stephen Altmann



JANUARY 2024 PROJECT FINANCING

~C\$92 million in additional funding



US\$30 million royalty restructuring with **Sprott Streaming**

- ✓ US\$30 million for a new 3.10% NSR royalty on production from PGP (Red Mountain excluded)
- ✓ Up to 50% of the new 3.10% royalty can be bought back until the end of 2026.
- The repurchase price is 19,200, 21,600, and 24,000 gold equivalent ounces in 2024, 2025, and 2026 respectively, less the cumulative gold ounces delivered prior to repurchase, with the difference multiplied by the buyback percentage.

US\$20 million cost overrun facility with **Nebari**

- US\$20 million drawn in one tranche with a maturity in June 2027
- ✓ Progressive amortization at 3-month SOFR +10% interest, starting in July 2024
- √ 10,164,528 warrants with strike price of C\$0.53 and expiry in June 2027

C\$29 million bought deal private placement

- BMO and Desjardins, on behalf of a syndicate of underwriters, bought 65.3 million common shares at C\$0.44/sh for gross proceeds of ~C\$29 million, which included the 15% overallotment option
- Strategic investor Ccori Apu participated to maintain their ∼19% ownership

SUMMARY OF THE 2020 FEASIBILITY STUDY

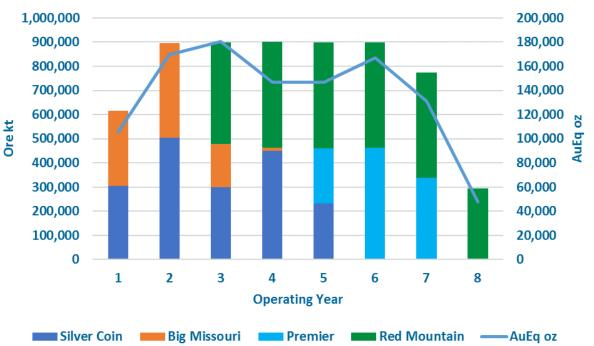
Economically Robust Project (NPV/IRR adj. for capex increases)



Life of mine parameters	Units	Value
M&I resource tonnage* (inclusive of reserves)	kt	7,332
M&I resource grade* (Au/Ag)	g/t	7.8 / 29
M&I resource ounces* (Au/Ag)	koz	1,849 / 6,824
P&P reserve tonnage	kt	6,177
P&P reserve grade (Au/Ag)	g/t	5.9 / 20
P&P reserve ounces (Au/Ag)	koz	1,170 / 3,916
Mine life	years	8
Mill throughput	tpd	2,500
Avg annual production¹ (Au/AuEq)	koz/yr	146 / 151
LOM gold production (Au/AuEq)	koz	1,070 / 1,217
LOM silver production	koz	2,994
Total operating cost	C\$/t processed	139
Total cash cost	US\$/oz Au	642
AISC ²	US\$/oz Au	769
Initial capital ³	C\$M	334
Avg annual EBITDA (base case ⁴ / spot case ⁵)	C\$M	144 / 317
Avg annual FCF, yield (base case ⁴ / spot case ⁵)	C\$M	88 (18%) / 205 (42%)
After-tax NPV _{5%} (base case ⁴ / spot case ⁵)	C\$M	225 / 830
After-tax IRR (base case ⁴ / spot case ⁵)	%	23% / 60%
1. Avg pro-rates partial year 8	4. Base Case: L	JS\$1,400/oz Au, US\$17/oz A

- ✓ Low Capex, High IRR
- **Quick Payback**
- **Short Construction** ✓
- **Diversified Risk**
- Lowest quartile AISC
- **Ability to Grow**

Production Profile & AuEq oz



^{2.} All-in Sustaining Cost (non-GAAP)

See News Release dated November 9, 2023

^{4.} Base Case: US\$1,400/oz Au, US\$17/oz Ag, USD/CAD \$0.76

Spot Case: U\$\$2,300/oz Au, U\$\$27/oz Ag, U\$D/CAD \$0.74

NI 43-101 RESOURCES UPDATED JANUARY 2020



Category	Deposit	Tonnes (000s)	Average Grades Contained Ounces (koz		Dunces (koz)	
category	Берозіс	Tomics (5503)	Au g/t	Ag g/t	Au	Ag
Total Measured	Red Mountain Project	1,920	8.81	28.3	544	1,747
Indicated	Premier Gold Project	4,141	8.01	35.1	1,066	4,669
Indicated	Red Mountain Project	1271	5.85	10.0	239	409
Total Indicated	All Zones	5,412	7.50	29.2	1,305	5,077
Total M&I	All Zones	7,332	7.85	29.0	1,849	6,824
Inferred	Premier Gold Project	5,061	7.25	28.7	1,180	4,673
Inferred	Red Mountain Project	405	5.32	7.3	69	96
Total Inferred	All Zones	5,467	7.11	27.1	1,250	4,769
Probable	Premier Gold Project	3,632	5.45	19.1	637	2,231
Proven	Red Mountain Project	2,194	6.68	21.7	471	1,530
Probable	Red Mountain Project	351	5.51	13.8	62	155
Total Proven & Probable	All Zones	6,177	5.89	19.7	1,170	3,916

- Red Mountain Resources are reported at a 3.0g/t Au cut-off
- Please refer to Ascot's press release dated October 31, 2019 and Ascot's press release dated January 15, 2020 for Mineral Resource Estimate details and disclosures
- All Premier Resources are reported at a 3.5g/t AuEq cut-off
- Resources are inclusive of reserves. Numbers may not add due to rounding.

MINING METHODS & RESOURCE CONVERSION

Only 85% of M&I Resources In The Mine Plan So Far



M&I Resources 7.3Mt 1.85Moz 7.8g/t

Bulk Mining method drives higher cash flow

2P Reserves 6.2 Mt (85%) 1.1 Moz (76%) 5.9 g/t (76%)

Resource conversions factors

- Variable cut-off grade by mining method
- Excluded material that could not justify development or outside the stope shape
- Planned and unplanned dilution

Mining methods

- Longhole (LH & IULH)...78%
- Room & Pillar (R&P).....12%
- Other.....10%

				ch Red Mt leach recoveries		LOM average	
	Au %	Ag %	Au %	Ag %	Au %	Ag %	
Premier	98.4	69.2					
Silver coin	94.5	74.2					
Big Missouri	93.5	68.6					
Marc	-	-	91.9	89.7			
AV	-	-	80.6	75.5			
JW	-	-	90.1	87.5			
Average	95.4	71.5	86.8	83.6	91.4	76.5	

NON-MATERIAL ASSETS

Mt. Margaret Copper Project



- Large Copper-Gold porphyry, located in Washington State
- √ 523 Mt grading 0.52% CuEq and containing 6,041 Mlbs CuEq*



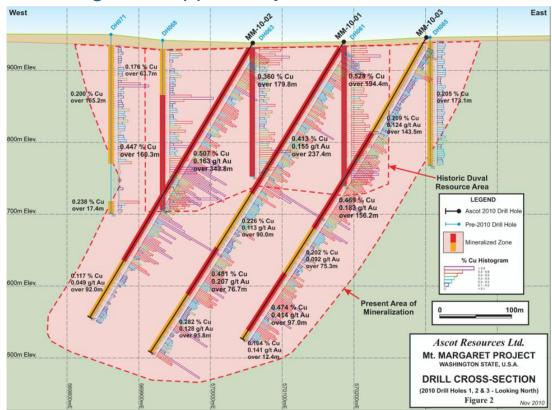
- Mineralized to surface, predetermined step outs
- ✓ Potential to increase resources significantly

^{*} Geological Resources for the Mt. Margaret deposit are referenced in CIM Special Volume 37 as well as several USGS and GSC databases. These historical resource estimates predate the implementation of National Instrument 43-101 ("NI 43-101") guidelines and are not compliant with current accepted reserve and resource classifications as set forth by Canadian Institute of Mining and Metallurgy, Aug 20, 2000 (CIM Guidelines). The Mt. Margaret resource estimates are considered relevant as they have been calculated on the basis of 20,729 metres of diamond drilling in 105 drill holes, However, Ascot has not completed the work necessary to have the historical estimate verified by a Qualified Person as a current mineral resource or mineral reserve estimate. The Company is not treating the estimate as a current NI 43-101 defined resource or reserve estimate should not be relied upon. There is no current economic evaluation that demonstrates the potential economic viability of the stated resources therefore none of the geological resources should be considered "reserves" under current CIM Guidelines. Copper equivalent assumes US\$4.50/lb Cu, US\$1,900/oz Au, US\$25.00/oz Ag, and does not factor for metal recoveries.

NON-MATERIAL ASSETS

SCOT

Mt. Margaret Copper Project



☐ Historic, non-43–101 compliant resource of 523 Mt*

- Grading 0.36% Cu, 0.24 g/t Au, 1.6 g/t Ag (~0.52% CuEq)
- Containing 4,151 Mlbs Cu, 4.0 Moz Au, 27 Moz Ag (6,041 Mlbs CuEq)
- In-situ value approximately 69% Cu, 28% Au, 3% Ag at spot prices

2010 drill program highlights

Hole ID From m To Interval m Cu m Au g/t g/t Ag Cut g/t MM-10-01 10.10 510.00 499.90 0.34% 0.15 1.4 0.44 incl. 10.10 247.50 237.40 0.38% 0.16 1.6 0.49 and 337.50 414.20 76.70 0.44% 0.21 1.6 0.58 MM-10-02 9.15 445.00 435.85 0.42% 0.14 1.6 0.52 incl. 9.15 353.00 343.85 0.51% 0.16 1.9 0.63 MM-10-03 11.60 496.00 484.40 0.34% 0.20 1.4 0.48 incl. 155.10 477.60 322.50 0.41% 0.23 1.6 0.57 MM-10-05 78.00 527.00 449.00 0.24% 0.10 1.1 0.31	GRADE				
MM-10-01 10.10 510.00 499.90 0.34% 0.15 1.4 0.44 incl. 10.10 247.50 237.40 0.38% 0.16 1.6 0.49 and 337.50 414.20 76.70 0.44% 0.21 1.6 0.58 MM-10-02 9.15 445.00 435.85 0.42% 0.14 1.6 0.52 incl. 9.15 353.00 343.85 0.51% 0.16 1.9 0.63 MM-10-03 11.60 496.00 484.40 0.34% 0.20 1.4 0.48 incl. 155.10 477.60 322.50 0.41% 0.23 1.6 0.57	nterval Cu Au Ag C	Interval	То	From	Hole ID
incl. 10.10 247.50 237.40 0.38% 0.16 1.6 0.49 and 337.50 414.20 76.70 0.44% 0.21 1.6 0.58 MM-10-02 9.15 445.00 435.85 0.42% 0.14 1.6 0.52 incl. 9.15 353.00 343.85 0.51% 0.16 1.9 0.63 MM-10-03 11.60 496.00 484.40 0.34% 0.20 1.4 0.48 incl. 155.10 477.60 322.50 0.41% 0.23 1.6 0.57	m % g/t g/t	m	m	m	
and 337.50 414.20 76.70 0.44% 0.21 1.6 0.58 MM-10-02 9.15 445.00 435.85 0.42% 0.14 1.6 0.52 incl. 9.15 353.00 343.85 0.51% 0.16 1.9 0.63 MM-10-03 11.60 496.00 484.40 0.34% 0.20 1.4 0.48 incl. 155.10 477.60 322.50 0.41% 0.23 1.6 0.57	499.90 0.34% 0.15 1.4 0	499.90	510.00	10.10	MM-10-01
MM-10-02 9.15 445.00 435.85 0.42% 0.14 1.6 0.52 incl. 9.15 353.00 343.85 0.51% 0.16 1.9 0.63 MM-10-03 11.60 496.00 484.40 0.34% 0.20 1.4 0.48 incl. 155.10 477.60 322.50 0.41% 0.23 1.6 0.57	237.40 0.38% 0.16 1.6 0	237.40	247.50	10.10	incl.
incl. 9.15 353.00 343.85 0.51% 0.16 1.9 0.63 MM-10-03 11.60 496.00 484.40 0.34% 0.20 1.4 0.48 incl. 155.10 477.60 322.50 0.41% 0.23 1.6 0.57	76.70 0.44% 0.21 1.6 0	76.70	414.20	337.50	and
MM-10-03 11.60 496.00 484.40 0.34% 0.20 1.4 0.48 incl. 155.10 477.60 322.50 0.41% 0.23 1.6 0.57	435.85 0.42% 0.14 1.6 0	435.85	445.00	9.15	MM-10-02
incl. 155.10 477.60 322.50 0.41% 0.23 1.6 0.57	343.85 0.51% 0.16 1.9 0	343.85	353.00	9.15	incl.
	484.40 0.34% 0.20 1.4 0	484.40	496.00	11.60	MM-10-03
MM-10-05 78.00 527.00 449.00 0.24% 0.10 1.1 0.31	322.50 0.41% 0.23 1.6 0	322.50	477.60	155.10	incl.
15 55 5110 5110	449.00 0.24% 0.10 1.1 0	449.00	527.00	78.00	MM-10-05
incl. 78.00 263.50 185.50 0.42% 0.16 1.7 0.53	185.50 0.42% 0.16 1.7 0	185.50	263.50	78.00	incl.
MM-10-06 54.80 435.00 380.20 0.50% 0.20 3 0.65	380.20 0.50% 0.20 3 0	380.20	435.00	54.80	MM-10-06
incl. 185.20 242.40 57.20 0.76% 0.25 2.8 0.93	57.20 0.76% 0.25 2.8 0	57.20	242.40	185.20	incl.
and 362.30 408.80 46.50 0.70% 0.30 2.4 0.90	46.50 0.70% 0.30 2.4 0	46.50	408.80	362.30	and
MM-10-07 54.60 500.00 445.40 0.34% 0.17 1.6 0.46	445.40 0.34% 0.17 1.6 0	445.40	500.00	54.60	MM-10-07
MM-10-08 57.00 461.00 404.00 0.19% 0.15 1.3 0.29	404.00 0.19% 0.15 1.3 0	404.00	461.00	57.00	MM-10-08
MM-10-09 20.00 401.00 381.00 0.35% 0.13 1.6 0.44	381.00 0.35% 0.13 1.6 0	381.00	401.00	20.00	MM-10-09
MM-10-01 15.00 524.00 509.00 0.30% 0.15 1.3 0.40	509.00 0.30% 0.15 1.3 0	509.00	524.00	15.00	MM-10-01
MM-10-11 24.00 520.00 496.00 0.46% 0.23 1.5 0.61	496.00 0.46% 0.23 1.5 0	496.00	520.00	24.00	MM-10-11
Weighted average 448.48 0.35% 0.16 1.6 0.46	448.48 0.35% 0.16 1.6 0	448.48		d average	Weighte


^{*} historic geological resource "non 43-101 compliant" stated by Duval, dated 1980 (Taylor) using a 0.33% CuEq cutoff. Copper equivalent assumes US\$4.50/lb Cu, US\$1,900/oz Au, US\$25.00/oz Ag, and does not factor for metal recoveries.

NON-MATERIAL ASSETS



Swamp Point Aggregate Project





- ✓ Fully permitted aggregate mine with deep water port for Panamax vessel
- ✓ Located on the Portland Canal near a new \$55B LNG project venture between seven natural gas firms and Nisga'a Nation
- Currently on care and maintenance